SSR-2017-18 to 2021-22

#### **CRITERION II**

### **KEY INDICATOR 2.1 METRIC 2.1.1.1 & 2.1.1.2**

- 2.1.1.1 Number of students admitted year wise during last five years (2017-18 to 2021-22)
- 2.1.1.2 Number of sanctioned seats year wise during last five years (2017-18 to 2021-22)

#### **INDEX**

Sr. No.	Name of the Documents	Year
01	2.1.1.1 Number of students admitted year wise during last five years (2016-17 to 2020-21) 2.1.1.2 Number of sanctioned seats year wise during last five years	(2017-18 to 2021-22)
02	Letter of State Govt. showing Intake Capacity (B. A.)	
03	Letter of Rashtrsant Tukdoji Maharaj Nagpur University showing Intake Capacity (B. A. )	
04	Letter of Rashtrsant Tukdoji Maharaj Nagpur University showing Intake Capacity (B. COM.)	
05	Approved admission list year-wise and program-wise (2017-18 to 2021-22)	(2017-18 to 2021-22)









SSR-2017-18 to 2021-22

#### 2.1.1.1 Number of students admitted year wise during last five years (2017-18 to 2021-22)

2.1.1.2 Number of sanctioned seats year wise during last five years (2017-18 to 2021-22)



Accredited with Grade "B" by NAAC Bangalore Permamant Affilated with R.T.M.Nagpur University Besa, Manewada Ring Road, Nagpur-37

Tel. No. 07103281455 Website:-www.renukacollege.org Email :- renukamv.ngp@gmail.com Principal :- Dr. Jyoti Patil

President :- Mr. Himanshu Gedam

Contact :- 9422807224

Contact :- 8149051026

#### 2.1.1 Enrolment percentage

2.1.1.1 Number of students admitted year wise during last five years

Year	2017-18	2018-19	2019-20	2020-21	2021-22
1 cai	2017-10			200	289
Number	379	396	347	298	209

2.1.1.2 Number of sanctioned seats year wise during last five years

Year	2017-18	2018-19	2019-20	2020-21	2021-22
Number	1080	1080	1080	1080	1080

1. Year 1 (2017-18) = 
$$\frac{379}{1080}$$
 x 100 = 35.09%

2. Year 2 (2018-19) = 
$$\frac{396}{1080}$$
 x 100 = 36.66%

3. Year 3 (2019-20) = 
$$\frac{347}{1080}$$
 x 100 = 32.12 %

4. Year 4 (2020-21) = 
$$\frac{298}{1080}$$
 x 100 = 27.59%

5. Year 5 (2021-22) = 
$$\frac{289}{1080}$$
 x 100 = 27.59%

1709 Percentage Last Five Years (2016-17 to 2020-21) = x 100 = 31.64%5400



Renuka College, Besa Nagpur-37

Principal Dr. Jyoti Patil Renuka College, Nagpur Renuka College RESA Near BOI Nagpur-3.





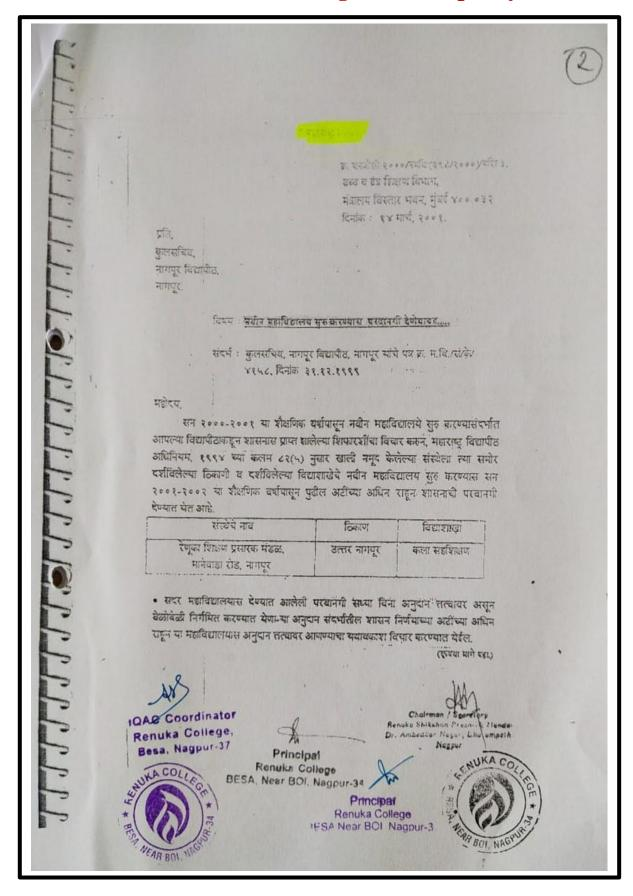






SSR-2017-18 to 2021-22

#### **Letter of State Govt. showing Intake Capacity (B. A.)**



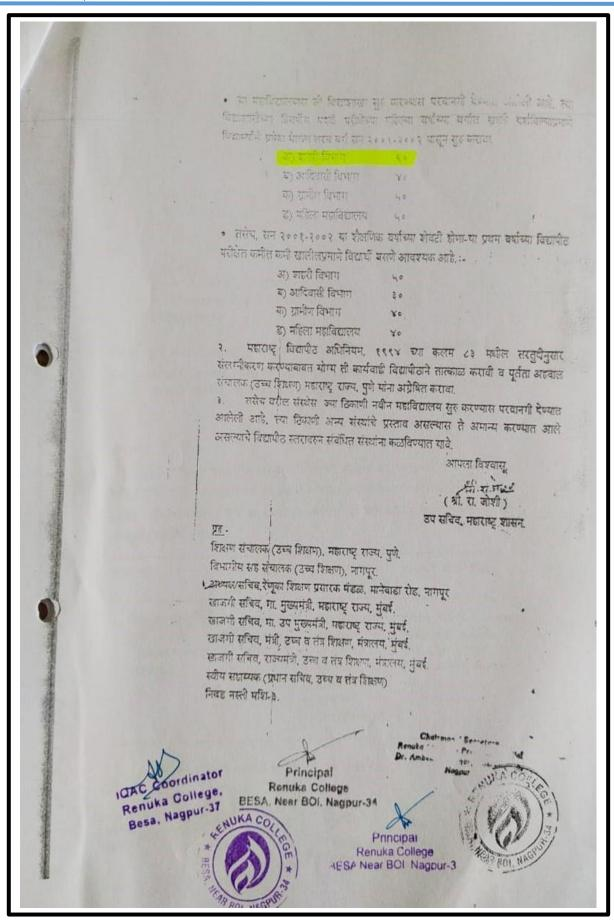








SSR-2017-18 to 2021-22







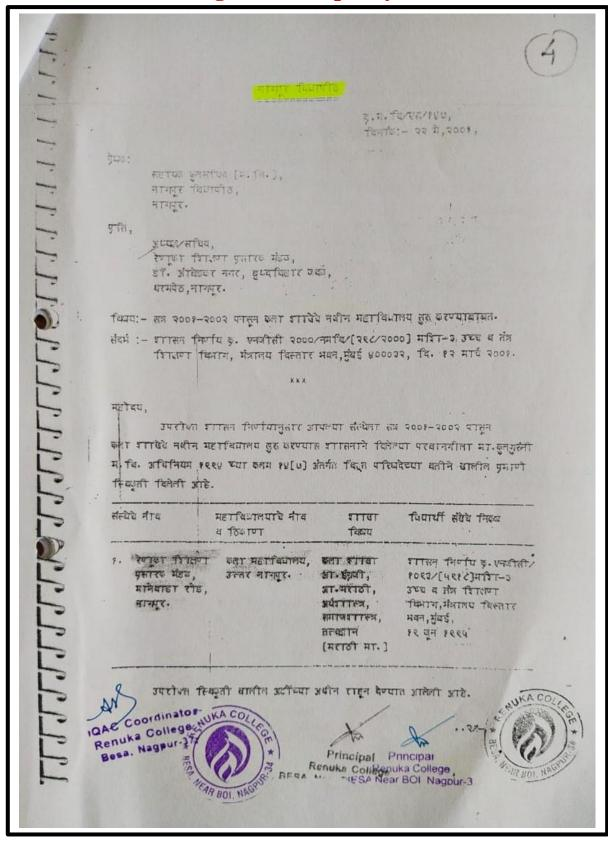






SSR-2017-18 to 2021-22

## Letter of Rashtrsant Tukdoji Maharaj Nagpur University showing Intake Capacity (B. A. )



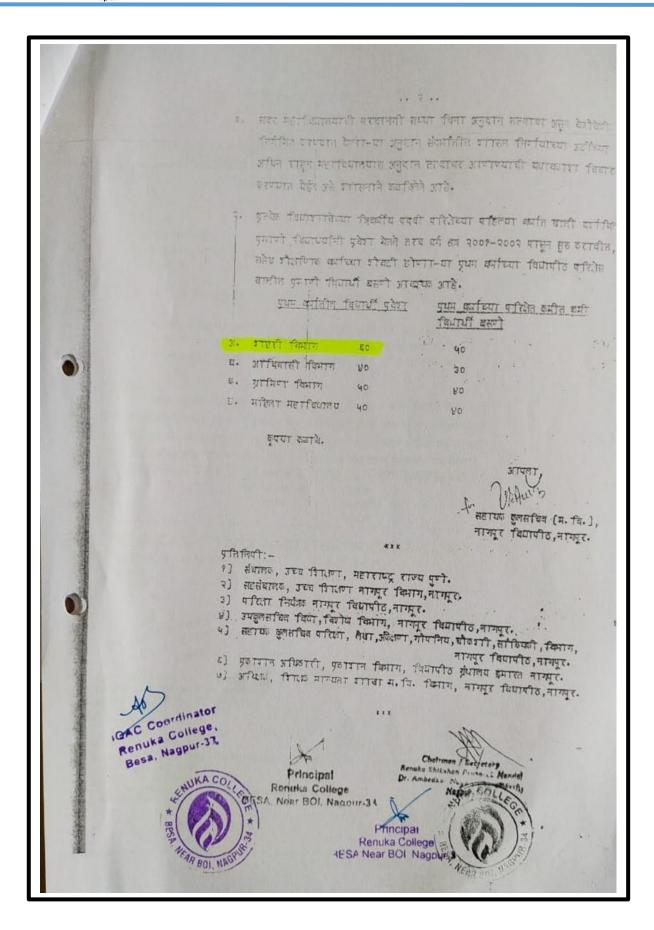








SSR-2017-18 to 2021-22





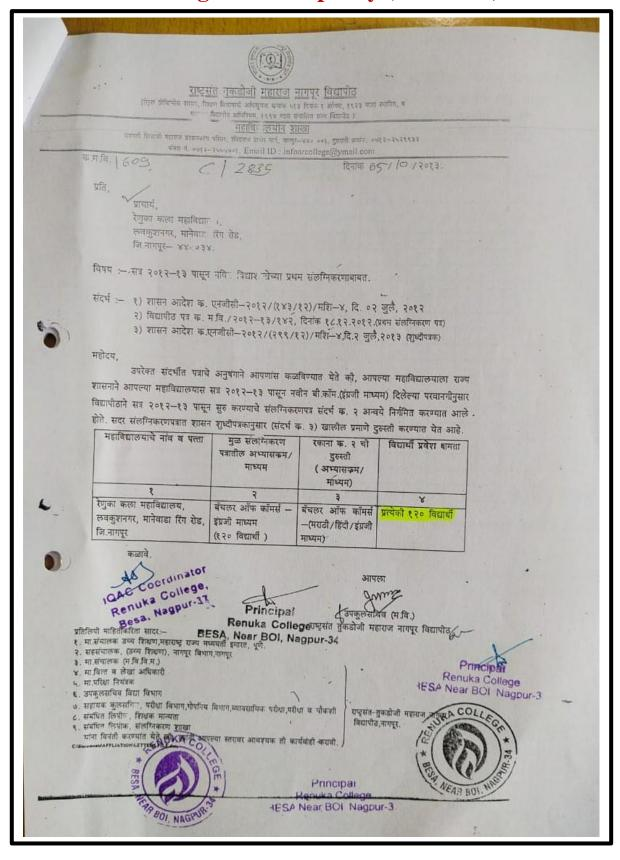






SSR-2017-18 to 2021-22

## Letter of Rashtrsant Tukdoji Maharaj Nagpur University showing Intake Capacity (B. COM.)













SSR-2017-18 to 2021-22

# Approved admission list year-wise and program-wise (2017-18 to 2021-22) 2017-18



#### 2018-19







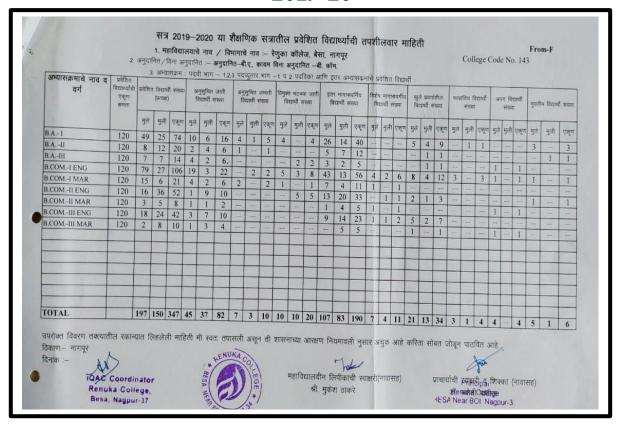




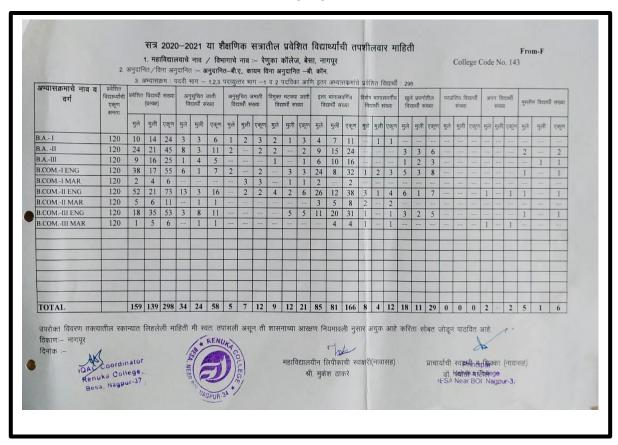


SSR-2017-18 to 2021-22

#### 2019-20



#### 2020-21













SSR-2017-18 to 2021-22

#### 2021-22









